SCSampler: Sampling Salient Clips from Video for Efficient Action Recognition

Bruno Korbar Du Tran Lorenzo Torresani

Facebook AI

{bkorbar, trandu, torresani}@fb.com

Abstract

While many action recognition datasets consist of collections of brief, trimmed videos each containing a relevant action, videos in the real-world (e.g., on YouTube) exhibit very different properties: they are often several minutes long, where brief relevant clips are often interleaved with segments of extended duration containing little change. Applying densely an action recognition system to every temporal clip within such videos is prohibitively expensive. Furthermore, as we show in our experiments, this results in suboptimal recognition accuracy as informative predictions from relevant clips are outnumbered by meaningless classification outputs over long uninformative sections of the video. In this paper we introduce a lightweight "clip-sampling" model that can efficiently identify the most salient temporal clips within a long video. We demonstrate that the computational cost of action recognition on untrimmed videos can be dramatically reduced by invoking recognition only on these most salient clips. Furthermore, we show that this vields significant gains in recognition accuracy compared to analysis of all clips or randomly/uniformly selected clips. On Sports1M, our clip sampling scheme elevates the accuracy of an already state-of-the-art action classifier by 7% and reduces by more than 15 times its computational cost.

1. Introduction

Most modern action recognition models operate by applying a deep CNN over clips of fixed temporal length [40, 6, 44, 50, 11]. Video-level classification is obtained by aggregating the clip-level predictions over the entire video, either in the form of simple averaging or by means of more sophisticated schemes modeling temporal structure [33, 45, 17]. Scoring a clip classifier densely over the entire sequence is a reasonable approach for short videos. However, it becomes computationally impractical for real-world videos that may be up to an hour long, such as some of the sequences in the Sports1M dataset [24]. In addition to the issue of computational cost, long videos often include

segments of extended duration that provide irrelevant information for the recognition of the action class. Pooling information from all clips without consideration of their relevance may cause poor video-level classification, as informative clip predictions are outnumbered by uninformative predictions over long unimportant segments.

In this work we propose a simple scheme to address these problems (see Fig. 1 for a high-level illustration of the approach). It consists in training an extremely lightweight network to determine the saliency of a candidate clip. Because the computational cost of this network is more than one order of magnitude lower than the cost of existing 3D CNNs for action recognition [6, 44], it can be evaluated efficiently over all clips of even long videos. We refer to our network as SCSampler (Salient Clip Sampler), as it samples a reduced set of salient clips from the video for analysis by the action classifier. We demonstrate that restricting the costly action classifier to run only on the clips identified as the most salient by SCSampler, yields not only significant savings in runtime but also large improvements in video classification accuracy: on Sports1M our scheme yields a speedup of $15 \times$ and an accuracy gain of 7% over an already state-of-the-art classifier.

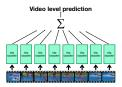
Efficiency is a critical requirement in the design of SC-Sampler. We present two main variants of our sampler. The first operates directly on compressed video [23, 52, 56], thus eliminating the need for costly decoding. The second looks only at the audio channel, which is low-dimensional and can therefore be processed very efficiently. As in recent multimedia work [2, 4, 15, 35], our audio-based sampler exploits the inherent semantic correlation between the audio and the visual elements of a video. We also show that combining our video-based sampler with the audio-based sampler leads to further gains in recognition accuracy.

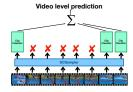
We propose and evaluate two distinct learning objectives for salient clip sampling. One of them trains the sampler to operate optimally with the given clip classifier, while the second formulation is classifier-independent. We show that, in some settings, the former leads to improved accuracy, while the benefit of the latter is that it can be used without retraining with any clip classifier, making this model a general and powerful off-the-shelf tool to improve both the runtime and the accuracy of clip-based action classification. Finally, we show that although our sampler is trained over specific action classes in the training set, its benefits extend even to recognition of novel action classes.

2. Related work

The problem of selecting relevant frames, clips or segments within a video has been investigated for various applications. For example, video summarization [18, 19, 29, 37, 56, 57, 58] and the automatic production of sport highlights [30, 31] entail creating a much shorter version of the original video by concatenating a small set of snippets corresponding to the most informative or exciting moments. The aim of these systems is to generate a video composite that is pleasing and compelling for the user. Instead the objective of our model is to select a set of segments of fixed duration (i.e., clips) so as to make video-level classification as accurate and as unambiguous as possible.

More closely related to our task is the problem of action localization [22, 39, 38, 54, 61], where the objective is to localize the temporal start and end of each action within a given untrimmed video and to recognize the action class. Action localization is often approached through a two-step mechanism [5, 8, 5, 14, 15, 21, 28, 1], where first an action proposal method identifies candidate action segments, and then a more sophisticated approach validates the class of each candidate and refines its temporal boundaries. Our framework is reminiscent of this two-step solution, as our sampler can be viewed as selecting candidate clips for accurate evaluation by the action classifier. However, several key differences exist between our objective and that of action localization. Our system is aimed at video classification, where the assumption is that each video contains a single action class. Action proposal methods solve the harder problem of finding segments of different lengths and potentially belonging to different classes within the input video. While in action localization the validation model is typically trained using the candidate segments produced by the proposal method, the opposite is true in our scenario: the sampler is learned for a given pretrained clip classifier, which is left unmodified by our approach. Finally, the most fundamental difference is that high efficiency is a critical requirement in the design of our clip sampler. Our sampler must be orders of magnitude faster than the clip classifier to make our approach worthwhile. Conversely, most action proposal or localization methods are based on optical flow [27, 28] or deep action-classifier features [5, 15, 54] that are typically at least as expensive to compute as the output of a clip classifier. For example, the TURN TAP system [14] is one of the fastest existing action proposal methods and yet, its computational cost exceeds by more than one order of magnitude that of our scheme. For 60





(a) Dense predictions

(b) Our suggested approach

Figure 1: Overview: video-level classification by averaging (a) dense clip-level predictions vs (b) selected predictions computed only for salient clips. SCSampler yields accuracy gains and runtime speedups by eliminating predictions over uninformative clips.

seconds of untrimmed video, TURN TAP has a cost of 4128 GFLOPS; running densely our clip classifier (MC3-18 [44]) over the 60 seconds would actually cost less, at 1097 GFLOPs; our sampling scheme lowers the cost down dramatically, to only 168 GFLOPs.

Closer to our intent are methods that remove from consideration uninformative sections of the video. This is typically achieved by means of temporal models that "skip" segments by leveraging past observations to predict which future frames to consider next [55, 10, 53]. Instead of learning to skip, our approach relies on a fast sampling procedures that evaluates all segments in a video and then performs further analysis on the most salient ones.

Our approach belongs to the genre of work that performs video classification by aggregating temporal information from long videos [13, 32, 33, 36, 45, 46, 47, 48, 49, 51, 62]. Our aggregation scheme is very simple, as it merely averages the scores of action classifiers over the selected clips. Yet, we note that the most recent state-of-the-art action classifiers operate precisely under this simple scheme. Examples include Two-Stream Networks [40], I3D [6], R(2+1)D [44], Non-Local Networks [50], SlowFast [11]. While in these prior studies clips are sampled densely or at random, our experiment suggest that our sampling strategy yields significant gains in accuracy over both dense, random, and uniform sampling and it is as fast as random sampling.

3. Technical approach

Our approach consists in extracting a small set of relevant clips from a video by scoring densely each clip with a lightweight saliency model. We refer to this model as the "sampler" since it is used to sample clips from the video. We formally define the task in subsection 3.1, proceed to present two different learning objectives for the sampler in section 3.2, and finally discuss sampler architecture choices and features in subsection 3.3.

3.1. Problem Formulation

Video classification from clip-level predictions. assume we are given a pretrained action classifier f: $\mathbb{R}^{F \times 3 \times H \times W} \rightarrow [0,1]^C$ operating on short, fixed-length clips of F RGB frames with spatial resolution $H \times W$ and producing output classification probabilities over a set of action classes $\{1, \ldots, C\}$. We note that most modern action recognition systems [6, 12, 42, 44] fall under this model and, typically, they constrain the number of frames F to span just a handful of seconds in order to keep memory consumption manageable during training and testing. Given a test video $v \in \mathbb{R}^{T \times 3 \times H \times W}$ of arbitrary length T, videolevel classification through the clip-classifier f is achieved by first splitting the video v into a set of clips $\{v^{(i)}\}_{i=1}^L$ with each clip $v^{(i)} \in \mathbb{R}^{F \times 3 \times H \times W}$ consisting of F adjacent frames and where L denotes the total number of clips in the video. The splitting is usually done by taking clips every F frames in order to have a set of non-overlapping clips that spans the entirety of the video. A final video-level prediction is then computed by aggregating the individual clip-level predictions. In other words, if we denote with aggr the aggregation operator, the video-level classifier $\hat{\mathbf{f}}$ is obtained as $\hat{\mathbf{f}}(v) = aggr(\{\mathbf{f}(v^{(i)})\}_{i=1}^{L})$.

Most often, the aggregator is a simple pooling operator which averages the individual clip scores (i.e., $\hat{\mathbf{f}}(v) = 1/L \sum_{i=1}^L \mathbf{f}(v^{(i)})$) [6, 11, 40, 44, 50] but more sophisticated schemes based on RNNs [34] have also been employed.

Video classification from selected clips In this paper we are interested in scenarios where the videos v are untrimmed and may be quite long. In such cases, applying the clip classifier f to every clip will result in a very large inference cost. Furthermore, aggregating predictions from the entire video may produce poor action recognition accuracy since in long videos the target action is unlikely to be exhibited in every clip. Thus, our objective is to design a method that can *efficiently* identify a subset S(v;K)of K salient clips in the video (i.e., $S(v;K) \in 2^{\{1,\dots,L\}}$ with |S(v;K)| = K) and to reduce video-level prediction to be computed from this set of K clip-level predictions as $\hat{f}_{\mathcal{S}(v;K)}(v) = aggr(\{\mathbf{f}(v^{(i)})\}_{i \in \mathcal{S}(v;K)})$ (K is hyperparameter studied in our experiments). By constraining the application of the costly classifier f to only K clips, inference will be efficient even on long videos. Furthermore, by making sure that S(v; K) includes a sample of the most salient clips in v, recognition accuracy may improve as irrelevant or ambiguous clips will be discarded from consideration and will be prevented from polluting the video-level prediction. We note that in this work we address the problem of clip selection for a given pretrained clip classifier f, which is left unmodified by our method. This renders our approach useful as a post-training procedure to further improve performance of existing classifiers both in terms of inference speed as well as recognition accuracy.

Our clip sampler. In order to achieve our goal we propose a simple solution that consists in learning a highly efficient clip-level saliency model s(.) that provides for each clip in the video a "saliency score" in [0, 1]. Specifically, our saliency model s(.) takes as input clip features $\phi^{(i)} = \phi(v^{(i)}) \in \mathbb{R}^d$ that are fast to compute from the raw clip $v^{(i)}$ and that have low dimensionality (d) so that each clip can be analyzed very efficiently. The saliency model $s: \mathbb{R}^d \to [0,1]$ is designed to be orders of magnitude faster than \mathbf{f} , thus enabling the possibility to score s on every single clip of the video to find the K most salient clips without adding any significant overhead. The set S(v; K)is then obtained as $S(v; K) = top K(\{s(\phi^{(i)})\}_{i=1}^{L})$ where topK returns the indices of the top-K values in the set. We show that evaluating f on these selected set, i.e., computing $\hat{f}_{\mathcal{S}(v;K)}(v) = aggr(\{\mathbf{f}(v^{(i)})\}_{i \in \mathcal{S}(v;K)}))$ results in significantly higher accuracy compared to aggregating clip-level prediction over all clips.

In order to learn the sampler s, we use a training set \mathcal{D} of untrimmed video examples, each annotated with a label indicating the action performed in the video: $\mathcal{D} = \{(v_1,y_1),\ldots,(v_N,y_N)\}$ with $v_n \in \mathbb{R}^{T_n \times 3 \times H \times W}$ denoting the n-th video and $y_n \in \{1,\ldots,C\}$ indicating its action label. In our experiments, we use as training set \mathcal{D} the same set of examples that was used to train the clip classifier f. This setup allows us to demonstrate that the gains in recognition accuracy are not due to leveraging additional data but instead are the result of learning to detect the most salient clips for f within each video.

Oracle sampler. In this work we compare our sampler against an "oracle" $\mathcal O$ that makes use of the action label y to select the best K clips in the video for classification with $\mathbf f$. The oracle set is formally defined as $\mathcal O(v,y;K)=topK(\{f_y(v^{(i)})\}_{i=1}^L)$. Note that $\mathcal O$ is obtained by looking for the clips that yield the K highest action classification scores for the ground-truth label y under the costly action classifier $\mathbf f$. In real scenarios the oracle cannot be constructed as it requires knowing the true label and it involves dense application of $\mathbf f$ over the entire video, which defeats the purpose of the sampler. Nevertheless, in this work we use the oracle to obtain an upper bound on the accuracy of the sampler. Furthermore, we apply the oracle to the training set $\mathcal D$ to form pseudo ground-truth data to train our sampler, as discussed in the next subsection.

3.2. Learning Objectives for SCSampler

We consider two choices of learning objective for the sampler and experimentally compare them in 4.2.1.

3.2.1 Training the sampler as an action classifier

A naïve way to approach the learning of the sampler s is to first train a lightweight action classifier $\mathbf{h}(\phi_n^{(i)}) \in [0,1]^C$ on the training set \mathcal{D} by forming clip examples $(\phi_n^{(i)}, y_n)$ us-

ing the low-dimensional clip features $\phi_n^{(i)} = \phi(v_n^{(i)}) \in \mathbb{R}^d$. Note that this is equivalent to assuming that every clip in the training video contains a manifestation of the target action. Then, given a new untrimmed test video v, we can compute the saliency score of a clip in the video as the maximum classification score over the C classes, i.e., $s(\phi^{(i)}) = \max_{c \in \{1,\dots,C\}} h_c(\phi^{(i)})$. The rationale behind this choice is that a salient clip is expected to elicit a strong response by the classifier, while irrelevant or ambiguous clips are likely to cause weak predictions for all classes. We refer to this variant of our loss as AC (Action Classification).

3.2.2 Training the sampler as a saliency ranker

One drawback of AC is that the sampler is trained as an action classifier independently from the model f and by assuming that all clips are equally relevant. Instead, ideally we would like the sampler to select clips that are most useful to our given **f**. To achieve this goal we propose to train the sampler to recognize the relative importance of the clips within a video with respect to the classification output of **f** for the correct action label. To achieve this goal, we define pseudo ground-truth binary labels $z_n^{(i,j)}$ for pairs of clips (i, j) from the same video v_n :

$$z_n^{(i,j)} = \begin{cases} 1 & \text{if } f_{y_n}(v_n^{(i)}) > f_{y_n}(v_n^{(j)}) \\ -1 & \text{otherwise} \end{cases}$$
 (1)

We train s by minimizing a ranking loss over these pairs:

we train s by infinitizing a ranking loss over these pairs:
$$\ell(\phi_n^{(i)}, \phi_n^{(j)}) = \max\left(-z_n^{(i,j)}[s(\phi_n^{(i)}) - s(\phi_n^{(j)}) + \eta], 0\right) \tag{2}$$

where η is a margin hyper-parameter. This loss encourages the sampler to rank higher clips that produce a higher classification score under f for the correct label. We refer to this sampler loss as SAL-RANK (Saliency Ranking).

3.3. Sampler Architecture

Due to the tight runtime requirements, we restrict our sampler to operate on two types of features that can be computed efficiently from video and that yield a very compact representation to process. The first type of features are obtained directly from the compressed video without the need for decoding. Prior work has shown that features computed from compressed video can even be used for action recognition [52]. We describe in detail these features in subsection 3.3.1. The second type of features are audio features, which are even more compact and faster to compute than the compressed video features. Recent work [2, 3, 4, 15, 26, 35, 60] has shown that the audio channel provides strong cues about the content of the video and this semantic correlation can be leveraged for various applications. In subsection 3.3.2 we discuss how we can exploit the low-dimensional audio modality to find efficiently salient clips in a video.

3.3.1 Visual sampler

Wu et al. [52] recently introduced an accurate action recognition model directly trained on compressed video. Modern codecs such as MPEG-4 and H.264 represent video in highly compressed form by storing the information in a set of sparse I-frames, each followed by a sequence of *P-frames*. An I-frame (IF) represents the RGB-frame in a video just as an image. Each I-frame is followed by 11 P-frames, which encode the 11 subsequent frames in terms of motion displacement (MD), and RGB-residual (RGB-R). MDs capture the frame-to-frame 2D motion while RGB-Rs store the remaining difference in RGB values between adjacent frames after having applied the MD field to rewarp the frame. In [52] it was shown that each of these three modalities (IFs, MDs, RGB-Rs) provides useful information for efficient and accurate action recognition in video. Inspired by this prior work, here we train three separate ResNet-18 networks [20] on these three inputs as samplers using the learning objectives outlined in the previous subsection. The first ResNet-18 takes as input an IF of size $H \times W \times 3$. The second is trained on MD frames, which have size $H/16 \times W/16 \times 2$: the 2 channels encode the horizontal and vertical motion displacements at a resolution that is 16 times smaller than the original video. The third ResNet-18 is fed individual RGB-Rs of size $H \times W \times 3$. At test time we average the predictions of these 3 models over all the I-frames and P-frames (MDs and RGB-Rs) within the clip to obtain a final global saliency score for the clip. As an alternative to ResNet-18, we experimented also with a lightweight ShuffleNet architecture [59] of 26 layers. We compare these models in 4.2.2. We do not present results for the large ResNet-152 model that was used in [52], since it adds a cost of 3 GFLOPS per clip which far exceeds the computational budget of our application.

Audio sampler

We model our audio sampler after the VGG-like audio networks used in [7, 2, 26]. Specifically, we first extract MEL-spectrograms from audio segments twice as as long as the video-clips, but with stride equal to the videoclip length. This stride is chosen to obtain an audio-based saliency score for every video clip used by the action recognizer **f**. However, for the audio sampler we use an observation window twice as long as the video clip since we found this to yield better results. A series of 200 time samples is taken within each audio segment and processed using 40 MEL filters. This yields a descriptor of size 40×200 . This representation is compact and can be analyzed efficiently by the sampler. We treat this descriptor as an image and process it using a VGG network [41] of 18 layers. The details of the architecture are given in the supplementary material.

3.3.3 Combining video and audio saliency

Since audio and video provide correlated but distinct cues, we investigated several schemes for combining the saliency predictions from these two modalities. With AVconvex-score we denote a model that simply combines the audio-based score $s^A(v^{(i)})$ and the video-based score $s^{V}(v^{(i)})$ by means of a convex combination $\alpha s^{V}(v^{(i)})$ + $(1-\alpha)s^A(v^{(i)})$ where α is a scalar hyperparameter. The scheme AV-convex-list instead first produces two separate ranked lists by sorting the clips within each video according to the audio sampler and the visual sampler independently. Then the method computes for each clip the weighted average of its ranked position in the two lists according to a convex combination of the two positions. The top-K clips according to this measure are finally retrieved. The method AV-intersect-list computes an intersection between the topm clips of the audio sampler and the top-m clips of the video sampler. For each video, m is progressively increased until the intersection yields exactly K clips. In AV-unionlist we form a set of K clips by selecting K'-top clips according to the visual sampler (with hyperparameter K' s.t. K' < K) and by adding to it a set of K - K' different clips from the ranked list of the audio sampler. Finally, we also present results for AV-joint-training, where we simply average the audio-based score and the video-based score and then finetune the two networks with respect to this average.

4. Experiments

In this section we evaluate the proposed sampling procedure on the large-scale Sports1M and Kinetics datasets.

4.1. Large-scale action recognition with SCSampler

4.1.1 Experimental Setup

Action Recognition Networks. Our sampler can be used with any clip-based action classifier **f**. We demonstrate the general applicability of our approach by evaluating it with six popular 3D CNNs for action recognition. Four of these models are pretrained networks publicly available [9] and described in detail in [44]: they are 18-layer instantiations of ResNet3D (R3D), Mixed Convolutional Network (MC3), and R(2+1)D, with this last network also in a 34-layer configuration. The other two models are our own implementation of I3D-RGB [6] and a ResNet3D of 152 layers leveraging depthwise convolutions (ir-CSN-152) [43]. These networks are among the state-of-the-art on Kinetics and Sports1M. For training procedure, please refer to supplementary material.

Sampler configuration. In this subsection we present results achieved with the best configuration of our sampler architecture, based on the experimental study that we present in section 4.2. The best configuration is a model that combines the saliency scores of an audio sampler and of a video

sampler, using the strategy of *AV-union-list*. The video sampler is based on two ResNet-18 models trained on MD and RGB-R features, respectively, using the action classification loss (AC). The audio sampler is trained with the saliency ranking loss (SAL-RANK). Our sampler s(.) is optimized with respect to the given clip classifier f(.) Thus, we train a separate clip sampler for each of the 6 architectures in this evaluation. All results are based on sampling K=10 clips from the video, since this is the best hyper-parameter value according to our experiments (see analysis in supplementary material).

Baselines. We compare the action recognition accuracy achieved with our sampler, against three baseline strategies to select K=10 clips from the video: Random chooses clips at random, Uniform selects clips uniformly spaced out, while Empirical samples clips from the discrete empirical distribution (i.e., a histogram) of the top K=10 Oracle clip locations over the entire training set (the histogram is computed by linearly remapping the temporal extent of each video to be in the interval [0,1]). Finally, we also include video classification accuracy obtained with Dense which performs "dense" evaluation by averaging the clip-level predictions over all non-overlapping clips in the video.

4.1.2 Evaluation on Sports1M

Our approach is designed to operate on long, real-world videos where it is neither feasible nor beneficial to evaluate every single clip. For these reasons, we choose the Sports1M dataset [24] as a suitable benchmark since its average video length is 5 minutes and 36 seconds, and some of its videos exceed 1 hour. We use the official training/test split. We do not trim the test videos and instead seek the top K = 10 clips according to our sampler in each video. We stress that our sampling strategy is applied to test videos only. The training videos in Sports1M are also untrimmed. As training on all training clips would be unfeasible, we use the training procedure described in [44] which consists in selecting from each training video 10 random 2-second segments, from which training clips are formed. We reserve to future work the investigation of whether our sampling can be extended to sample *training* clips from the full videos.

We present the results in Table 1, which includes for each method the video-level classification accuracy as well as the cumulative runtime (in days) to run the inference on the complete test set using 32 NVIDIA P100 GPUs (this includes the time needed for sampling as well as clip-level action classification). The most direct baselines for our evaluation are *Random*, *Uniform* and *Empirical* which use the same number of clips (K) in each video as SCSampler. It can be seen that compared to these baselines, SCSampler delivers a substantial accuracy gain for all action models, with improvements ranging from 6.0% for R(2+1)D-34 to 9.9% for R(2+1)D-18 with respect to Empirical, which does

Classifier	SCSampler accuracy (%)	$\mathcal{S}\left(K \text{ clips}\right)$ runtime (day)	Random / Uniform accuracy (%)	/ Empirical (K clips) runtime (day)	Dense (accuracy (%)	(all clips) runtime (days)	Oracle $\mathcal{O}(K \text{ clips})$ accuracy (%)
MC3-18	72.8	0.8	64.5 / 64.8 / 65.3	0.4	66.6	12.9	85.1
R(2+1)D-18	73.9	0.8	63.0 / 63.2 / 63.9	0.4	68.7	13.1	87.0
R3D-18	70.2	0.8	59.8 / 59.9 / 60.3	0.4	65.6	13.3	85.0
R(2+1)D-34	78.0	0.9	71.2 / 71.5 / 72.0	0.6	70.9	14.2	88.4
ir-CSN-152	84.0	0.9	75.3 / 75.8 / 76.2	0.5	77.0	14.0	92.6

Table 1: Video-level classification on Sports1M [24] using K clips selected by our SCSampler, chosen at "Random" or with "Uniform" spacing, by sampling clips according to the "Empirical" distribution computed on the training set, as well as "Dense" evaluation on all clips. Oracle uses the *true label* of the test video to select clips. Runtime is the total time for evaluation over the entire test set. SCSampler delivers large gains over Dense, Random, Uniform and Empirical while keeping inference efficient. For ir-CSN-152, SCSampler yields a gain of 7.0% over the already state-of-the-art accuracy of 77.0% achieved by Dense.

Classifier	SCSampler accuracy (%)	S(K clips) runtime (hr)	Random / Uniform accuracy (%)	/ Empirical (K clips) runtime (hr)	Dense (a accuracy (%)	ull clips) runtime (hr)	Oracle $\mathcal{O}(K \text{ clips})$ accuracy (%)
MC3-18	67.0	1.5	63.0 / 63.4 / 63.6	1.3	65.1	2.3	82.0
R(2+1)D-18	70.9	1.6	65.9 / 66.2 / 66.3	1.4	68.0	2.4	85.4
R3D-18	67.3	1.6	63.6 / 63.8 / 64.0	1.3	65.2	2.4	83.0
R(2+1D)-34*	76.7	1.6	73.8 / 74.0 / 74.1	1.5	74.1	3.1	82.9
I3D-RGB**	75.1	1.5	71.9 / 71.8 / 71.9	1.3	72.8	2.9	81.2
ir-CSN-152*	80.2	1.6	77.8 / 78.5 / 79.2	1.5	78.8	3.0	89.0

Table 2: Video-level classification on Kinetics [25] using K clips selected using our SCSampler, chosen at "Random" or with "Uniform" spacing, by sampling clips according to the "Empirical" distribution computed on the training set, as well as "Dense" evaluation on all clips. Even though Kinetics videos are short (10 seconds) our sampling procedure provides consistent accuracy gains for all 6 networks, compared to Random and Uniform clip selection or even Dense evaluation. Models marked with "*" are pretrained on Sports1M, and models with "**" are pretrained as 2D CNNs on ImageNet and then 3D-inflated [6].

	Clip Selector					
Test Set	SCSampler Tr: MC3-18 on Kinetics	SCSampler Tr: MC3-18 on Sports1M	SCSampler Tr: R(2+1)D on Kinetics	SCSampler Tr: R(2+1)D on Sports1M	Rand. / Unif.	Dense
Kinetics Sports1M	67.0 69.2	65.0 72.8	65.9 68.5	65.0 72.1	63.1 / 62.3 64.6 / 64.8	65.1 66.6

Table 3: Cross-dataset and cross-classifier performance. Numbers report MC3-18 video-level accuracy on the validation set of Kinetics (first row) and test set of Sports1M (second row). SCSampler outperforms Uniform even when optimized for a different classifier (R(2+1)D) and a different dataset (e.g., 68.5% vs 64.8% for Sports1M).

only marginally better than Random and Uniform.

Our approach does also better than "Dense" prediction, which averages the action classification predictions over *all* non-overlapping clips. To the best of our knowledge the accuracy of 77.0% achieved by ir-CSN-152 using Dense evaluation is currently the best published result on this benchmark. SCSampler provides an additional gain of 7.0% over this state-of-the-art model, pushing the accuracy to 84.0%. We note that when using ir-CSN-152, Dense requires 14 days whereas SCSampler achieves better accuracy and requires only 0.65 days to run inference on the Sports1M test set. Finally, we report also the performance of the "Oracle" \mathcal{O} , which selects the K clips that yield the highest classification score for the *true class* of the test video. This is an impractical model but it gives us an informative upper bound on the accuracy achievable with an ideal sampler.

Fig. 2 (left) shows the histogram of the clip temporal locations using K=10 samples per video for the test set

of Sports1M (after remapping the temporal extent of each video to [0,1]). Oracle and SCSampler produce similar distributions of clip locations, with the first section and especially the last section of videos receiving many more samples. It can be noted that Empirical shows a different sample distribution compared to Oracle. This is due to the fact that it computes the histogram from the training set which in this case appears to have different statistics from the test set.

Thumbnails of top-ranked and bottom-ranked clips for two test videos are shown in Fig. 3.

4.1.3 Evaluation on Kinetics

We further evaluate SCSampler on the Kinetics [25] dataset. Kinetics is a large-scale benchmark for action recognition containing 400 classes and 280K videos (240K for training and 40K for testing), each about 10 seconds long. The results are reported in Table 2. Kinetics videos are short and thus in principle the recognition model should

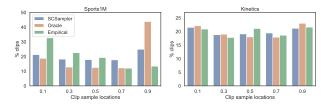


Figure 2: Histogram of clip-sample locations on the test set of Sports1M (left) and validation set of Kinetics (right). The distribution of SCSampler matches fairly closely that of the Oracle.

not benefit from a clip-sampling scheme such as ours. Nevertheless, we see that for all architectures SCSampler provides accuracy gains over Random/Uniform/Empirical selection and Dense evaluation, although the improvements are understandably less substantial than in the case of Sports1M. To the best of our knowledge, the accuracy of 80.2% achieved by ir-CSN-152 with our SCSampler is the best reported result so far on this benchmark.

Note that [43] reports an accuracy of 79.0% using Uniform (instead of the 78.5% we list in Table 2, row 6) but this accuracy is achieved by applying the clip classifier spatially in a fully-convolutional fashion on frames of size 256x256, whereas here we use a single center spatial crop of size 224x224 for all our experiments. Sliding the clip classifier spatially in a fully-convolutional fashion (as in [43]) raises the accuracy of SCSampler to 81.1%.

Fig. 2 (right) shows the histogram of clip temporal locations on the validation set of Kinetics. Compared to Sports1M, the Oracle and SCSampler distributions here is much more uniform.

4.1.4 Unseen Action Classifiers and Novel Classes

While our SCSampler has low computational cost, it adds the procedural overhead of having to train a specialized clip selector for each classifier and each dataset. Here we evaluate the possibility of reusing a sampler s(.) that was optimized for a classifier f on a dataset D, for a new classifier f' on a dataset \mathcal{D}' that contains action classes different from those seen in \mathcal{D} . In Table 3, we present crossdataset performance of an SCSampler trained on Kinetics but then used to select clips on Sports1M (and vice-versa). We also report cross-classifier performance obtained by optimizing SCSampler with pseudo-ground truth labels (see section 3.2.2) generated by R(2+1)D-18 but then used for video-level prediction with action classifier MC3-18. On the Kinetics validation set, using an SCSampler that was trained using the same action classifier (MC3) but a different dataset (Sports1M) causes a drop of about 2% (65.0% vs 67.0%) while training using a different action classifier (R(2+1)D) to generate pseudo-ground truth labels on the the same dataset (Kinetics) causes a degradation of 1.1% (65.9% vs 67.0%). The evaluation on Sports1M shows



Figure 3: Top-ranked and bottom-ranked clips by SCSampler for two test videos from Sports1M. Top-ranked clips often show the sports in action, while bottom-ranked clips tend to be TV-interviews or static segments with scoreboard. Clips are shown as thumbnails. To see the videos please visit http://scsampler.ai.

a similar trend, where cross-dataset accuracy (69.2%) is lower than cross-classifier accuracy (72.1%). Even in the extreme setting of cross-dataset *and* cross-classifier, the accuracies achieved with SCSampler are still better than those obtained with Random or Uniform selection. Finally, we note that samplers trained using the AC loss (section 3.2.1) do not require pseudo-labels and thus are independent of the action classifier by design.

4.2. Evaluating Design Choices for SCSampler

In this subsection we evaluate the different choices in the design of SCSampler. Given the many configurations to assess, we make this study more computationally feasible by restricting the evaluation to a subset of Sports1M, which we name *miniSports*. The dataset is formed by randomly choosing for each class 280 videos from the training set and 69 videos from the test set. This gives us a class-balanced set of 136,360 training videos and 33,603 test videos. All videos are shortened to the same length of 2.75 minutes. For our assessment, we restrict our choice of action classifier to MC3-18, which we retrain on our training set of miniSports. We assess the SCSampler design choices in terms of how they affect the video-level accuracy of MC3-18 on the test set of miniSports, since our aim is to find the best configuration for video classification.

4.2.1 Learning objective

We begin by studying the effect of the loss function used for training SCSampler, by considering the two loss variants described in section 3.2. For this evaluation, we assess separately the visual sampler and the audio sampler. The video sampler is based on two ResNet-18 networks with MD and RGB-R features, respectively. These 2 networks are pretrained on ImageNet and then finetuned on the training set of miniSport for each of the three different SCSampler loss functions. The audio sampler is our VGG network pretrained for classification on AudioSet [16] and then finetuned on the training set of miniSports. The MC3-18 video classification accuracy is 73.1% when the visual sampler is trained with the Action Classification (AC) loss whereas it is 64.8% when it is trained with the Saliency

Ranking (SAL-RANK) loss. Conversely, we found that the audio sampler is slightly more effective when trained with the SAL-RANK loss as opposed to the AC loss (video-level accuracy is 67.8% with SAL-RANK and 66.4% with AC). A possible explanation for this difference in results is that the AC loss defines a more challenging problem to address (action classification vs binary ranking) but provides more supervision (multiclass vs binary labels). The model using compressed video features is a stronger model that can benefit from the AC supervision and do well on this task (as already shown in [52]) but the weaker audio model does better when trained on the simpler SAL-RANK problem.

4.2.2 Sampler architecture and features

In this subsection we assess different architectures and features for the sampler. For the visual sampler, we use the AC loss and consider two different lightweight architectures: ResNet-18 and ShuffleNet26. Each architecture is trained on each of the 3 types of video-compression features described in section 3.3.1: IF, MD and RGB-R. We also assess performance of combination of these three features by averaging the scores of classifiers based on individual features. The results are reported in Table 4. We can observe that given the same type of input features, ResNet-18 provides much higher accuracy than ShuffeNet-26 at a runtime that is only marginally higher. It can be noticed that MD and RGB-R features seem to be quite complementary: for ResNet-18, MD+RGB-R yields an accuracy of 73.1% whereas these individual features alone achieve an accuracy of only 68.0% and 63.5%. However, adding IF features to MD+RGB-R provides a modest gain in accuracy (74.9 vs 73.1) but impacts noticeably the runtime. Considering these tradeoffs, we adopt ResNet-18 trained on MD+RGB-R as our visual sampler on all subsequent experiments.

We perform a similar ablation study for the audio sampler. Given our VGG audio network pretrained for classification on AudioSet, we train it on miniSport using the following two options: finetuning the entire VGG model vs training a single FC layer on several VGG activations. Finetuning the audio sampler yields the best classification accuracy (see detailed results in supplementary material).

4.2.3 Combining audio and visual saliency

In this subsection we assess the impact of our different schemes for combining audio-based and video-based saliency scores (see 3.3.3). For this we use the best configurations of our visual and audio sampler (described in 4.1.1). Table 5 shows the video-level action recognition accuracy achieved for the different combination strategies.

Perhaps surprisingly, the best results are achieved with *AV-union-list*, which is the rather naïve solution of taking K' clips based on the video sampler and K - K' different clips based on the audio sampler (K' = 8 is the best

SCSampler architecture	accuracy (%)	runtime (min)
ResNet-18	63.5	19.8
ResNet-18	68.0	20.4
ResNet-18	73.1	20.9
ResNet-18	74.9	27.3
ShuffleNet-26	67.9	19.1
ShuffleNet-26	69.9	23.8
	ResNet-18 ResNet-18 ResNet-18 ResNet-18 ResNet-18 ShuffleNet-26	ResNet-18 63.5 ResNet-18 68.0 ResNet-18 73.1 ResNet-18 74.9 ShuffleNet-26 67.9

Table 4: Varying the visual sampler architecture (ResNet-18 vs ShuffleNet-26) and the input compressed channel (IF, MD, or RGB-R). Performance is measured as video-level accuracy (%) achieved by MC3-18 on the miniSports test set with K=10 sampled clips. Runtime is on the full test set using 32 GPUs.

SCSampler Audio-Video Combination	accuracy (%)	runtime (min)
AV-convex-list ($\alpha = 0.8$)	73.8	23.4
AV-convex-score ($\alpha = 0.9$)	67.9	23.4
AV-union-list $(K' = 8)$	76.0	23.4
AV-intersect-list	74.0	23.4
AV-joint-training	75.5	23.4
Visual SCSampler only	73.1	20.9
Audio SCSampler only	67.8	22.0
Random	59.5	15.1
Uniform	59.9	15.1
Dense	61.6	2293.5 (38.5 hrs)

Table 5: Different schemes of combining audio and video saliency. Performance is measured as MC3-18 video classification accuracy (%) on the test set of miniSports with K=10 sampled clips.

value when K=10). The more sophisticated approach of joint training AV-joint-training performs nearly on-par with it. Overall, it is clear that the visual sampler is a better clip selector than the audio sampler. But considering the small cost of audio-based sampling, the accuracy gain provided by AV-union-list over visual only (76.0 vs 73.1) warrants the use of this combination.

5. Discussion

We presented a very simple scheme to boost both the accuracy and the speed of clip-based action classifiers. It leverages a lightweight clip-sampling model to select a small subset of clips for analysis. Experiments show that, despite its simplicity, our clip-sampler yields large accuracy gains and big speedups for 6 different strong action recognizers, and it retains strong performance even when used on novel classes. Future work will investigate strategies for optimal sample-set selection, by taking into account clip redundancies. It would be interesting to extend our sampling scheme to models that employ more sophisticated aggregations than simple averaging, e.g., those that use a set of contiguous clips to capture long-range temporal structure. SC-Sampler scores for the test videos of Kinetics and Sports1M are available for download at http://scsampler.ai.

References

- [1] Humam Alwassel, Fabian Caba Heilbron, and Bernard Ghanem. Action search: Spotting actions in videos and its application to temporal action localization. In Vittorio Ferrari, Martial Hebert, Cristian Sminchisescu, and Yair Weiss, editors, *Computer Vision ECCV 2018*, pages 253–269, Cham, 2018. Springer International Publishing. 2
- [2] Relja Arandjelovic and Andrew Zisserman. Look, listen and learn. In *IEEE International Conference on Computer Vision, ICCV 2017, Venice, Italy, October 22-29, 2017*, pages 609–617, 2017. 1, 4
- [3] Relja Arandjelovic and Andrew Zisserman. Objects that sound. In Computer Vision - ECCV 2018 - 15th European Conference, Munich, Germany, September 8-14, 2018, Proceedings, Part I, pages 451–466, 2018. 4
- [4] Yusuf Aytar, Carl Vondrick, and Antonio Torralba. Soundnet: Learning sound representations from unlabeled video. In Advances in Neural Information Processing Systems 29: Annual Conference on Neural Information Processing Systems 2016, December 5-10, 2016, Barcelona, Spain, pages 892–900, 2016. 1, 4
- [5] Shyamal Buch, Victor Escorcia, Chuanqi Shen, Bernard Ghanem, and Juan Carlos Niebles. SST: single-stream temporal action proposals. In 2017 IEEE Conference on Computer Vision and Pattern Recognition, CVPR 2017, Honolulu, HI, USA, July 21-26, 2017, pages 6373–6382, 2017.
- [6] João Carreira and Andrew Zisserman. Quo vadis, action recognition? A new model and the kinetics dataset. In 2017 IEEE Conference on Computer Vision and Pattern Recognition, CVPR 2017, Honolulu, HI, USA, July 21-26, 2017, pages 4724–4733, 2017. 1, 2, 3, 5, 6
- [7] Joon Son Chung and Andrew Zisserman. Out of time: Automated lip sync in the wild. In Computer Vision ACCV 2016 Workshops ACCV 2016 International Workshops, Taipei, Taiwan, November 20-24, 2016, Revised Selected Papers, Part II, pages 251–263, 2016. 4
- [8] Victor Escorcia, Fabian Caba Heilbron, Juan Carlos Niebles, and Bernard Ghanem. Daps: Deep action proposals for action understanding. In Computer Vision - ECCV 2016 -14th European Conference, Amsterdam, The Netherlands, October 11-14, 2016, Proceedings, Part III, pages 768–784, 2016. 2
- [9] Facebook. Video model zoo. https://github.com/facebookresearch/VMZ, 2018. 5
- [10] Hehe Fan, Zhongwen Xu, Linchao Zhu, Chenggang Yan, Jianjun Ge, and Yi Yang. Watching a small portion could be as good as watching all: Towards efficient video classification. In *International Joint Conference on Artificial Intelligence, IJCAI 2018, Stockholm, Sweden, July 13-19, 2018*, pages 705–711, 2018.
- [11] Christoph Feichtenhofer, Haoqi Fan, Jitendra Malik, and Kaiming He. Slowfast networks for video recognition. *CoRR*, abs/1812.03982, 2018. 1, 2, 3
- [12] Christoph Feichtenhofer, Axel Pinz, and Richard Wildes. Spatiotemporal residual networks for video action recogni-

- tion. In Advances in neural information processing systems, pages 3468–3476, 2016. 3
- [13] Adrien Gaidon, Zaïd Harchaoui, and Cordelia Schmid. Temporal localization of actions with actoms. *IEEE Trans. Pat*tern Anal. Mach. Intell., 35(11):2782–2795, 2013. 2
- [14] Jiyang Gao, Zhenheng Yang, Chen Sun, Kan Chen, and Ram Nevatia. TURN TAP: temporal unit regression network for temporal action proposals. In *IEEE International Conference* on Computer Vision, ICCV 2017, Venice, Italy, October 22-29, 2017, pages 3648–3656, 2017.
- [15] Ruohan Gao, Rogério Schmidt Feris, and Kristen Grauman. Learning to separate object sounds by watching unlabeled video. In 2018 IEEE Conference on Computer Vision and Pattern Recognition Workshops, CVPR Workshops 2018, Salt Lake City, UT, USA, June 18-22, 2018, pages 2496–2499, 2018. 1, 2, 4
- [16] Jort F. Gemmeke, Daniel P. W. Ellis, Dylan Freedman, Aren Jansen, Wade Lawrence, R. Channing Moore, Manoj Plakal, and Marvin Ritter. Audio set: An ontology and humanlabeled dataset for audio events. In *Proc. IEEE ICASSP* 2017, New Orleans, LA, 2017. 7
- [17] Rohit Girdhar, Deva Ramanan, Abhinav Gupta, Josef Sivic, and Bryan Russell. Actionvlad: Learning spatio-temporal aggregation for action classification. In 2017 IEEE Conference on Computer Vision and Pattern Recognition, CVPR 2017, Honolulu, HI, USA, July 21-26, 2017, pages 3165–3174, 2017.
- [18] Boqing Gong, Wei-Lun Chao, Kristen Grauman, and Fei Sha. Diverse sequential subset selection for supervised video summarization. In Advances in Neural Information Processing Systems 27: Annual Conference on Neural Information Processing Systems 2014, December 8-13 2014, Montreal, Quebec, Canada, pages 2069–2077, 2014. 2
- [19] Michael Gygli, Helmut Grabner, and Luc J. Van Gool. Video summarization by learning submodular mixtures of objectives. In *IEEE Conference on Computer Vision and Pat*tern Recognition, CVPR 2015, Boston, MA, USA, June 7-12, 2015, pages 3090–3098, 2015.
- [20] Kaiming He, Xiangyu Zhang, Shaoqing Ren, and Jian Sun. Deep residual learning for image recognition. In 2016 IEEE Conference on Computer Vision and Pattern Recognition, CVPR 2016, Las Vegas, NV, USA, June 27-30, 2016, pages 770–778, 2016. 4
- [21] Fabian Caba Heilbron, Juan Carlos Niebles, and Bernard Ghanem. Fast temporal activity proposals for efficient detection of human actions in untrimmed videos. In 2016 IEEE Conference on Computer Vision and Pattern Recognition, CVPR 2016, Las Vegas, NV, USA, June 27-30, 2016, pages 1914–1923, 2016. 2
- [22] Mihir Jain, Jan C. van Gemert, Hervé Jégou, Patrick Bouthemy, and Cees G. M. Snoek. Action localization with tubelets from motion. In 2014 IEEE Conference on Computer Vision and Pattern Recognition, CVPR 2014, Columbus, OH, USA, June 23-28, 2014, pages 740–747, 2014. 2
- [23] Vadim Kantorov and Ivan Laptev. Efficient feature extraction, encoding, and classification for action recognition. In 2014 IEEE Conference on Computer Vision and Pattern

- Recognition, CVPR 2014, Columbus, OH, USA, June 23-28, 2014, pages 2593–2600, 2014. 1
- [24] Andrej Karpathy, George Toderici, Sanketh Shetty, Thomas Leung, Rahul Sukthankar, and Fei-Fei Li. Large-scale video classification with convolutional neural networks. In 2014 IEEE Conference on Computer Vision and Pattern Recognition, CVPR 2014, Columbus, OH, USA, June 23-28, 2014, pages 1725–1732, 2014. 1, 5, 6
- [25] Will Kay, João Carreira, Karen Simonyan, Brian Zhang, Chloe Hillier, Sudheendra Vijayanarasimhan, Fabio Viola, Tim Green, Trevor Back, Paul Natsev, Mustafa Suleyman, and Andrew Zisserman. The kinetics human action video dataset. *CoRR*, abs/1705.06950, 2017. 6
- [26] Bruno Korbar, Du Tran, and Lorenzo Torresani. Cooperative learning of audio and video models from self-supervised synchronization. In Advances in Neural Information Processing Systems 31: Annual Conference on Neural Information Processing Systems 2018, NeurIPS 2018, 3-8 December 2018, Montréal, Canada., pages 7774–7785, 2018. 4
- [27] Tianwei Lin, Xu Zhao, and Zheng Shou. Temporal convolution based action proposal: Submission to activitynet 2017. CoRR, abs/1707.06750, 2017. 2
- [28] Tianwei Lin, Xu Zhao, Haisheng Su, Chongjing Wang, and Ming Yang. BSN: boundary sensitive network for temporal action proposal generation. In Computer Vision - ECCV 2018 - 15th European Conference, Munich, Germany, September 8-14, 2018, Proceedings, Part IV, pages 3–21, 2018.
- [29] Behrooz Mahasseni, Michael Lam, and Sinisa Todorovic. Unsupervised video summarization with adversarial 1stm networks. In *The IEEE Conference on Computer Vision and Pattern Recognition (CVPR)*, July 2017. 2
- [30] Michele Merler, Dhiraj Joshi, Khoi-Nguyen C. Mac, Quoc-Bao Nguyen, Stephen Hammer, John Kent, Jinjun Xiong, Minh N. Do, John R. Smith, and Rogerio S. Feris. The excitement of sports: Automatic highlights using audio/visual cues. In *The IEEE Conference on Computer Vision and Pattern Recognition (CVPR) Workshops*, June 2018. 2
- [31] M. Merler, K. C. Mac, D. Joshi, Q. Nguyen, S. Hammer, J. Kent, J. Xiong, M. N. Do, J. R. Smith, and R. Feris. Automatic curation of sports highlights using multimodal excitement features. *IEEE Transactions on Multimedia*, pages 1–1, 2018.
- [32] Antoine Miech, Ivan Laptev, and Josef Sivic. Learnable pooling with context gating for video classification. *CoRR*, abs/1706.06905, 2017. 2
- [33] Joe Yue-Hei Ng, Matthew J. Hausknecht, Sudheendra Vijayanarasimhan, Oriol Vinyals, Rajat Monga, and George Toderici. Beyond short snippets: Deep networks for video classification. In *IEEE Conference on Computer Vision and Pattern Recognition, CVPR 2015, Boston, MA, USA, June 7-12, 2015*, pages 4694–4702, 2015. 1, 2
- [34] Joe Yue-Hei Ng, Matthew J. Hausknecht, Sudheendra Vijayanarasimhan, Oriol Vinyals, Rajat Monga, and George Toderici. Beyond short snippets: Deep networks for video classification. In *IEEE Conference on Computer Vision and Pattern Recognition, CVPR 2015, Boston, MA, USA, June 7-12, 2015*, pages 4694–4702, 2015. 3

- [35] Andrew Owens and Alexei A. Efros. Audio-visual scene analysis with self-supervised multisensory features. In Computer Vision - ECCV 2018 - 15th European Conference, Munich, Germany, September 8-14, 2018, Proceedings, Part VI, pages 639–658, 2018. 1, 4
- [36] Hamed Pirsiavash and Deva Ramanan. Parsing videos of actions with segmental grammars. In 2014 IEEE Conference on Computer Vision and Pattern Recognition, CVPR 2014, Columbus, OH, USA, June 23-28, 2014, pages 612– 619, 2014.
- [37] Danila Potapov, Matthijs Douze, Zaïd Harchaoui, and Cordelia Schmid. Category-specific video summarization. In Computer Vision - ECCV 2014 - 13th European Conference, Zurich, Switzerland, September 6-12, 2014, Proceedings, Part VI, pages 540–555, 2014. 2
- [38] Zheng Shou, Jonathan Chan, Alireza Zareian, Kazuyuki Miyazawa, and Shih-Fu Chang. CDC: convolutional-deconvolutional networks for precise temporal action localization in untrimmed videos. In 2017 IEEE Conference on Computer Vision and Pattern Recognition, CVPR 2017, Honolulu, HI, USA, July 21-26, 2017, pages 1417–1426, 2017.
- [39] Zheng Shou, Dongang Wang, and Shih-Fu Chang. Temporal action localization in untrimmed videos via multi-stage cnns. In 2016 IEEE Conference on Computer Vision and Pattern Recognition, CVPR 2016, Las Vegas, NV, USA, June 27-30, 2016, pages 1049–1058, 2016.
- [40] Karen Simonyan and Andrew Zisserman. Two-stream convolutional networks for action recognition in videos. In Advances in Neural Information Processing Systems 27: Annual Conference on Neural Information Processing Systems 2014, December 8-13 2014, Montreal, Quebec, Canada, pages 568–576, 2014. 1, 2, 3
- [41] Karen Simonyan and Andrew Zisserman. Very deep convolutional networks for large-scale image recognition. *CoRR*, abs/1409.1556, 2014. 4
- [42] Du Tran, Lubomir Bourdev, Rob Fergus, Lorenzo Torresani, and Manohar Paluri. Learning spatiotemporal features with 3d convolutional networks. In 2015 IEEE International Conference on Computer Vision, ICCV 2015, Santiago, Chile, December 7-13, 2015, pages 4489–4497, 2015. 3
- [43] Du Tran, Heng Wang, Lorenzo Torresani, and Matt Feiszli. Classification with channel-separated convolutional networks. In *IEEE International Conference on Computer Vi*sion, ICCV 2019, Seoul, South Korea, October 26-November 2, 2019, 2019. 5, 7
- [44] Du Tran, Heng Wang, Lorenzo Torresani, Jamie Ray, Yann LeCun, and Manohar Paluri. A closer look at spatiotemporal convolutions for action recognition. In 2018 IEEE Conference on Computer Vision and Pattern Recognition, CVPR 2018, Salt Lake City, UT, USA, June 18-22, 2018, pages 6450–6459, 2018. 1, 2, 3, 5
- [45] Gül Varol, Ivan Laptev, and Cordelia Schmid. Long-term temporal convolutions for action recognition. *IEEE Trans. Pattern Anal. Mach. Intell.*, 40(6):1510–1517, 2018. 1, 2
- [46] Jue Wang and Anoop Cherian. Learning discriminative video representations using adversarial perturbations. In Com-

- puter Vision ECCV 2018 15th European Conference, Munich, Germany, September 8-14, 2018, Proceedings, Part IV, pages 716–733, 2018. 2
- [47] Limin Wang, Yu Qiao, and Xiaoou Tang. Mofap: A multi-level representation for action recognition. *International Journal of Computer Vision*, 119(3):254–271, 2016.
- [48] Limin Wang, Yuanjun Xiong, Zhe Wang, Yu Qiao, Dahua Lin, Xiaoou Tang, and Luc Van Gool. Temporal segment networks: Towards good practices for deep action recognition. In Computer Vision ECCV 2016 14th European Conference, Amsterdam, The Netherlands, October 11-14, 2016, Proceedings, Part VIII, pages 20–36, 2016. 2
- [49] Xiaolong Wang, Ali Farhadi, and Abhinav Gupta. Actions "transformations. In 2016 IEEE Conference on Computer Vision and Pattern Recognition, CVPR 2016, Las Vegas, NV, USA, June 27-30, 2016, pages 2658–2667, 2016. 2
- [50] Xiaolong Wang, Ross B. Girshick, Abhinav Gupta, and Kaiming He. Non-local neural networks. In 2018 IEEE Conference on Computer Vision and Pattern Recognition, CVPR 2018, Salt Lake City, UT, USA, June 18-22, 2018, pages 7794–7803, 2018. 1, 2, 3
- [51] Chao-Yuan Wu, Christoph Feichtenhofer, Haoqi Fan, Kaiming He, Philipp Krähenbühl, and Ross B. Girshick. Long-term feature banks for detailed video understanding. *CoRR*, abs/1812.05038, 2018. 2
- [52] Chao-Yuan Wu, Manzil Zaheer, Hexiang Hu, R. Manmatha, Alexander J. Smola, and Philipp Krähenbühl. Compressed video action recognition. In 2018 IEEE Conference on Computer Vision and Pattern Recognition, CVPR 2018, Salt Lake City, UT, USA, June 18-22, 2018, pages 6026–6035, 2018. 1, 4, 8
- [53] Zuxuan Wu, Caiming Xiong, Chih-Yao Ma, Richard Socher, and Larry S. Davis. Adaframe: Adaptive frame selection for fast video recognition. In *The IEEE Conference on Computer Vision and Pattern Recognition (CVPR)*, June 2019. 2
- [54] Huijuan Xu, Abir Das, and Kate Saenko. R-C3D: region convolutional 3d network for temporal activity detection. In IEEE International Conference on Computer Vision, ICCV 2017, Venice, Italy, October 22-29, 2017, pages 5794–5803, 2017. 2
- [55] Serena Yeung, Olga Russakovsky, Greg Mori, and Li Fei-Fei. End-to-end learning of action detection from frame glimpses in videos. In *Proceedings of the IEEE Conference on Computer Vision and Pattern Recognition*, pages 2678–2687, 2016.
- [56] Bowen Zhang, Limin Wang, Zhe Wang, Yu Qiao, and Hanli Wang. Real-time action recognition with enhanced motion vector cnns. In 2016 IEEE Conference on Computer Vision and Pattern Recognition, CVPR 2016, Las Vegas, NV, USA, June 27-30, 2016, pages 2718–2726, 2016. 1, 2
- [57] Ke Zhang, Wei-Lun Chao, Fei Sha, and Kristen Grauman. Summary transfer: Exemplar-based subset selection for video summarization. In 2016 IEEE Conference on Computer Vision and Pattern Recognition, CVPR 2016, Las Vegas, NV, USA, June 27-30, 2016, pages 1059–1067, 2016.
- [58] Ke Zhang, Wei-Lun Chao, Fei Sha, and Kristen Grauman.
 Video summarization with long short-term memory. In Com-

- puter Vision ECCV 2016 14th European Conference, Amsterdam, The Netherlands, October 11-14, 2016, Proceedings, Part VII, pages 766–782, 2016. 2
- [59] Xiangyu Zhang, Xinyu Zhou, Mengxiao Lin, and Jian Sun. Shufflenet: An extremely efficient convolutional neural network for mobile devices. In 2018 IEEE Conference on Computer Vision and Pattern Recognition, CVPR 2018, Salt Lake City, UT, USA, June 18-22, 2018, pages 6848–6856, 2018.
- [60] Hang Zhao, Chuang Gan, Andrew Rouditchenko, Carl Vondrick, Josh H. McDermott, and Antonio Torralba. The sound of pixels. In Computer Vision ECCV 2018 15th European Conference, Munich, Germany, September 8-14, 2018, Proceedings, Part I, pages 587–604, 2018. 4
- [61] Yue Zhao, Yuanjun Xiong, Limin Wang, Zhirong Wu, Xi-aoou Tang, and Dahua Lin. Temporal action detection with structured segment networks. In *IEEE International Conference on Computer Vision*, ICCV 2017, Venice, Italy, October 22-29, 2017, pages 2933–2942, 2017.
- [62] Bolei Zhou, Alex Andonian, Aude Oliva, and Antonio Torralba. Temporal relational reasoning in videos. In Computer Vision ECCV 2018 15th European Conference, Munich, Germany, September 8-14, 2018, Proceedings, Part I, pages 831–846, 2018.