EGO-TOPO: Environment Affordances from Egocentric Video

Tushar Nagarajan¹ Yanghao Li² Christoph Feichtenhofer² Kristen Grauman^{1,2}

¹ UT Austin ² Facebook AI Research

tushar@cs.utexas.edu, {lyttonhao, feichtenhofer, grauman}@fb.com

Abstract

First-person video naturally brings the use of a physical environment to the forefront, since it shows the camera wearer interacting fluidly in a space based on his intentions. However, current methods largely separate the observed actions from the persistent space itself. We introduce a model for environment affordances that is learned directly from egocentric video. The main idea is to gain a human-centric model of a physical space (such as a kitchen) that captures (1) the primary spatial zones of interaction and (2) the likely activities they support. Our approach decomposes a space into a topological map derived from first-person activity, organizing an ego-video into a series of visits to the different zones. Further, we show how to link zones across multiple related environments (e.g., from videos of multiple kitchens) to obtain a consolidated representation of environment functionality. On EPIC-Kitchens and EGTEA+, we demonstrate our approach for learning scene affordances and anticipating future actions in long-form video. Project page: http://vision.cs. utexas.edu/projects/ego-topo/

1. Introduction

"The affordances of the environment are what it offers the animal, what it provides or furnishes... It implies the complementarity of the animal and the environment."— James J. Gibson, 1979

In traditional third-person images and video, we see a moment in time captured intentionally by a photographer who paused to actively record the scene. As a result, scene understanding is largely about answering the *who/where/what* questions of recognition: what objects are present? is it an indoor/outdoor scene? where is the person and what are they doing? [56, 53, 73, 43, 74, 34, 70, 18].

In contrast, in video captured from a first-person "egocentric" point of view, we see the environment through the eyes of a person passively wearing a camera. The surroundings are tightly linked to the camera-wearer's ongoing inter-

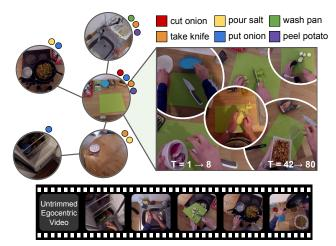


Figure 1: Main idea. Given an egocentric video, we build a topological map of the environment that reveals *activity-centric* zones and the sequence in which they are visited. These maps capture the close tie between a physical space and how it is used by people, which we use to infer affordances of spaces (denoted here with color-coded dots) and anticipate future actions in long-form video.

actions with the environment. As a result, scene understanding in egocentric video also entails *how* questions: how can one use this space, now and in the future? what areas are most conducive to a given activity?

Despite this link between activities and environments, existing first-person video understanding models typically ignore that the underlying environment is a persistent physical space. They instead treat the video as fixed-sized chunks of frames to be fed to neural networks [47, 6, 15, 66, 49, 42]. Meanwhile, methods that do model the environment via dense geometric reconstructions [64, 20, 58] suffer from SLAM failures—common in quickly moving headmounted video—and do not discriminate between those 3D structures that are relevant to human actions and those that are not (*e.g.*, a cutting board on the counter versus a random patch of floor). We contend that neither the "pure video" nor the "pure 3D" perspective adequately captures the scene as an action-affording space.

Our goal is to build a model for an environment that captures how people use it. We introduce an approach called

EGO-TOPO that converts egocentric video into a topological map consisting of activity "zones" and their rough spatial proximity. Taking cues from Gibson's vision above, each zone is a region of the environment that *affords a coherent set of interactions*, as opposed to a uniformly shaped region in 3D space. See Fig. 1.

Specifically, from egocentric video of people actively using a space, we link frames across time based on (1) the physical spaces they share and (2) the functions afforded by the zone, regardless of the actual physical location. For example, for the former criterion, a dishwasher loaded at the start of the video is linked to the same dishwasher when unloaded, and to the dishwasher on another day. For the latter, a trash can in one kitchen could link to the garbage disposal in another: though visually distinct, both locations allow for the same action—discarding food. See Fig. 3.

In this way, we re-organize egocentric video into "visits" to known zones, rather than a series of unconnected clips. We show how doing so allows us to reason about first-person behavior (*e.g.*, what are the most likely actions a person will do in the future?) and the environment itself (*e.g.*, what are the possible object interactions that are likely in a particular zone, even if not observed there yet?).

Our EGO-TOPO approach offers advantages over the existing models discussed above. Unlike the "pure video" approach, it provides a concise, spatially structured representation of the past. Unlike the "pure 3D" approach, our map is defined organically by people's use of the space.

We demonstrate our model on two key tasks: inferring likely object interactions in a novel view and anticipating the actions needed to complete a long-term activity in first-person video. These tasks illustrate how a vision system that can successfully reason about scenes' functionality would contribute to applications in augmented reality (AR) and robotics. For example, an AR system that knows where actions are possible in the environment could interactively guide a person through a tutorial; a mobile robot able to learn from video how people use a zone would be primed to act without extensive exploration.

On two challenging egocentric datasets, EPIC and EGTEA+, we show the value of modeling the environment explicitly for egocentric video understanding tasks, leading to more robust scene affordance models, and improving over state-of-the-art long range action anticipation models.

2. Related Work

Egocentric video Whereas the camera is a bystander in traditional third-person vision, in first-person or egocentric vision, the camera is worn by a person interacting with the surroundings firsthand. This special viewpoint offers an array of interesting challenges, such as detecting gaze [41, 29], monitoring human-object interactions [5, 7, 52], creating daily life activity summaries [45, 40, 71, 44], or in-

ferring the camera wearer's identity or body pose [28, 33]. The field is growing quickly in recent years, thanks in part to new ego-video benchmarks [6, 42, 55, 63].

Recent work to recognize or anticipate actions in egocentric video adopts state-of-the-art video models from third-person video, like two-stream networks [42, 47], 3DConv models [6, 54, 49], or recurrent networks [15, 16, 62, 66]. In contrast, our model grounds first-person activity in a persistent topological encoding of the environment. Methods that leverage SLAM together with egocentric video [20, 58, 64] for activity forecasting also allow spatial grounding, though in a metric manner and with the challenges discussed above.

Structured video representations Recent work explores ways to enrich video representations with more structure. Graph-based methods encode relationships between detected objects: nodes are objects or actors, and edges specify their spatio-temporal layout or semantic relationships (*e.g.*, is-holding) [68, 4, 46, 72]. Architectures for composite activity aggregate action primitives across the video [17, 30, 31], memory-based models record a recurrent network's state [54], and 3D convnets augmented with long-term feature banks provide temporal context [69]. Unlike any of the above, our approach encodes video in a human-centric manner according to how people use a space. In our graphs, nodes are spatial zones and connectivity depends on a person's visitation over time.

Mapping and people's locations Traditional maps use simultaneous localization and mapping (SLAM) to obtain dense metric measurements, viewing a space in strictly geometric terms. Instead, recent work in embodied visual navigation explores learned maps that leverage both visual patterns as well as geometry, with the advantage of extrapolating to novel environments (e.g., [23, 22, 60, 26, 10]). Our approach shares this motivation. However, unlike any of the above, our approach analyzes egocentric video, as opposed to controlling a robotic agent. Furthermore, whereas existing maps are derived from a robot's exploration, our maps are derived from human behavior.

Work in ubiquitous computing tracks people to see where they spend time in an environment [37, 3], and "personal locations" manually specified by the camera wearer (e.g., my office) can be recognized using supervised learning [13]. In contrast, our approach automatically discovers zones of activity from ego-video, and it links action-related zones across multiple environments.

Affordances Whereas we explore the affordances of *environments*, prior work largely focuses on *objects*, where the goal is to anticipate how an object can be used—e.g., learning to model object manipulation [2, 5], how people would grasp an object [38, 52, 11, 7], or how body pose benefits object recognition [8, 19]. The affordances of scenes are

less studied. Prior work explores how a third-person view of a scene suggests likely 3D body poses that would occur there [61, 67, 21] and vice versa [12]. More closely related to our work, Action Maps [57] estimate missing activity labels for regular grid cells in an environment, using matrix completion with object and scene similarities as side information. In contrast, our work considers affordances not strongly tied to a single object's appearance, and we introduce a graph-based video encoding derived from our topological maps that benefits action anticipation.

3. EGO-TOPO Approach

We aim to organize egocentric video into a map of activity "zones"—regions that afford a coherent set of interactions—and ground the video as a series of visits to these zones. Our EGO-TOPO representation offers a middle ground between the "pure video" and "pure 3D" approaches discussed above, which either ignore the underlying environment by treating video as fixed-sized chunks of frames, or sacrifice important semantics of human behavior by densely reconstructing the whole environment. Instead, our model reasons jointly about the environment and the agent: which parts of the environment are most relevant for human action, what interactions does each zone afford.

Our approach is best suited to long term activities in egocentric video where zones are repeatedly visited and used in multiple ways over time. This definition applies broadly to common household and workplace environments (*e.g.*, office, kitchen, retail store, grocery). In this work, we study kitchen environments using two public ego-video datasets (EPIC [6] and EGTEA+ [42]), since cooking activities entail frequent human-object interactions and repeated use of multiple zones. Our approach is not intended for third-person video, short video clips, or video where the environment is constantly changing (*e.g.*, driving down a street).

Our approach first trains a zone localization network to discover commonly visited spaces from egocentric video (Sec. 3.1). Then, given a novel video, we use the network to assign video clips to zones and create a topological map (graph) for the environment. We further link zones based on their function across video instances to create consolidated maps (Sec. 3.2). Finally, we leverage the resulting graphs to uncover environment affordances (Sec. 3.3) and anticipate future actions in long videos (Sec. 3.4).

3.1. Discovering Activity-Centric Zones

We leverage egocentric video of human activity to discover important "zones" for action. At a glance, one might attempt to discover spatial zones based on visual clustering or geometric partitions. However, clustering visual features (e.g., from a pretrained CNN) is insufficient since manipulated objects often feature prominently in ego-video, making the features sensitive to the set of objects present. For




Figure 2: Localization network. Our similarity criterion goes beyond simple visual similarity (A), allowing our network to recognize the stove-top area (despite dissimilar features of prominent objects) with a consistent homography (B), or the seemingly unrelated views at the cupboard that are temporally adjacent (C), while distinguishing between dissimilar views sampled far in time (D).

example, a sink with a cutting-board being washed vs. the same sink at a different time filled with plates would cluster into different zones. On the other hand, SLAM localization is often unreliable due to quick motions characteristic of egocentric video. Further, SLAM reconstructs all parts of the environment indiscriminately, without regard for their ties to human action or lack thereof, *e.g.*, giving the same capacity to a kitchen sink area as it gives to a random wall.

To address these issues, we propose a zone discovery procedure that links views based on both their visual content and their visitation by the camera wearer. The basis for this procedure is a localization network that estimates the similarity of a pair of video frames, designed as follows.

We sample pairs of frames from videos that are segmented into a series of action clips. Two training frames are similar if (1) they are near in time (separated by fewer than 15 frames) or from the same action clip, or (2) there are at least 10 inlier keypoints consistent with their estimated homography. The former allows us to capture the spatial coherence revealed by the person's tendency to dwell by action-informative zones, while the latter allows us to capture repeated backgrounds despite significant foreground object changes. Dissimilar frames are temporally distant views with low visual feature similarity, or incidental views in which no actions occur. See Fig. 2. We use Super-Point [9] keypoint descriptors to estimate homographies, and euclidean distance between pretrained ResNet-152 [25] features for visual similarity.

The sampled pairs are used to train \mathbb{L} , a Siamese network with a ResNet-18 [25] backbone, followed by a 5 layer multi-layer perceptron (MLP), using cross entropy to predict whether the pair of views is similar or dissimilar. The network predicts the probability $\mathbb{L}(f_t, f'_t)$ that two frames f_t, f'_t in an egocentric video belong to the same zone.

Our localization network draws inspiration from the retrieval network employed in [60] to build maps for embodied agent navigation, and more generally prior work lever-

 $^{^{1}}$ For example, on the EPIC Kitchens dataset, only 44% of frames can be accurately registered with a state-of-the-art SLAM algorithm [51].

Algorithm 1 Topological affordance graph creation.

```
Input: A sequence of frames (f_1, ... f_T) of a video
Input: Trained localization network \mathbb{L} (Sec. 3.1)
Input: Node similarity threshold \sigma and margin m
 1: Create a graph G = (N, E) with node n_1 = \{(f_1 \to f_1)\}
 2: for t \leftarrow 2 to T do
         s^* \leftarrow \max_{n \in N} s_f(f_t, n) — Equation 2
 3:
        if s^* > \sigma then
 4:
             Merge f_t with node n^* = \arg \max_{n \in N} s_f(f_t, n)
 5:
             If f_t is a consecutive frame in n^*: Extend last visit v
 6:
             Else: Make new visit v with f_t
 7:
 8:
        else if s^* < \sigma - m then
 9:
             Create new node, add visit with f_t, and add to G
10:
         Add edge from last node to current node
11:
Output: EGO-TOPO topological affordance graph G per video
```

aging temporal coherence to self-supervise image similarity [24, 50, 32]. However, whereas the network in [60] is learned from view sequences generated by a randomly navigating agent, ours learns from ego-video taken by a human acting purposefully in an environment rich with object manipulation. In short, nearness in [60] is strictly about physical reachability, whereas nearness in our model is about human interaction in the environment.

3.2. Creating the Topological Affordance Graph

With a trained localization network, we process the stream of frames in a new untrimmed, unlabeled egocentric video to build a topological map of its environment. For a video $\mathcal V$ with T frames $(f_1,...,f_T)$, we create a graph G=(N,E) with nodes N and edges E. Each node of the graph is a zone and records a collection of "visits"—clips from the egocentric video at that location. For example, a cutting board counter visited at t=1 and t=42, for 7 and 38 frames each, will be represented by a node $n\in N$ with visits $\{v_1=(f_1\to f_8), v_2=(f_{42}\to f_{80})\}$. See Fig. 1.

We initialize the graph with a single node n_1 corresponding to a visit with just the first frame. For each subsequent frame f_t , we compute the average *frame-level* similarity score s_f for the frame compared to each of the nodes $n \in N$ using the localization network from Sec. 3.1:

$$s_f(f_t, n) = \frac{1}{|n|} \sum_{v \in n} \mathbb{L}(f_t, f_v)$$
 (1)

$$s^* = \max_{n \in N} s_f(f_t, n), \tag{2}$$

where f_v is the center frame selected from each visit v in node n. If the network is confident that the frame is similar to one of the nodes, it is merged with the highest scoring node n^* corresponding to s^* . Alternately, if the network is confident that this is a new location (very low s^*), a new



Figure 3: Cross-map linking. Our linking strategy aligns multiple kitchens (P01, P13 etc.) by their common spaces (*e.g.*, drawers, sinks in rows 1-2) and visually distinct, but functionally similar spaces (*e.g.*, dish racks, crockery cabinets in row 3).

node is created for that location, and an edge is created from the previously visited node. The frame is ignored if the network is uncertain about the frame. Algorithm 1 summarizes the construction algorithm. See Supp. for more details.

When all frames are processed, we are left with a graph of the environment per video where nodes correspond to zones where actions take place (and a list of visits to them) and the edges capture weak spatial connectivity between zones based on how people traverse them.

Importantly, beyond per-video maps, our approach also creates cross-video and cross-environment maps that link spaces by their function. We show how to link zones across 1) multiple episodes in the same environment and 2) multiple environments with shared functionality. To do this, for each node n_i we use a pretrained action/object classifier to compute $(\mathbf{a}_i, \mathbf{o}_i)$, the distribution of actions and active objects² that occur in all visits to that node. We then compute a *node-level* functional similarity score:

$$s_n(n_i, n_j) = -\frac{1}{2} \left(KL(\mathbf{a}_i||\mathbf{a}_j) + KL(\mathbf{o}_i||\mathbf{o}_j) \right), \quad (3)$$

where KL is the KL-Divergence. We score pairs of nodes across all kitchens, and perform hierarchical agglomerative clustering to link nodes with functional similarity.

Linking nodes in this way offers several benefits. First, not all parts of the kitchen are visited in every episode (video). We link zones across different episodes in the *same* kitchen to create a *combined* map of that kitchen that accounts for the persistent physical space underlying multiple video encounters. Second, we link zones *across* kitchens to create a *consolidated* kitchen map, which reveals how different kitchens relate to each other. For example, a gas stove in one kitchen could link to a hotplate in another, despite being visually dissimilar (see Fig. 3). Being able to draw such parallels is valuable when planning to act in a new unseen environment, as we will demonstrate below.

²An active object is an object involved in an interaction.

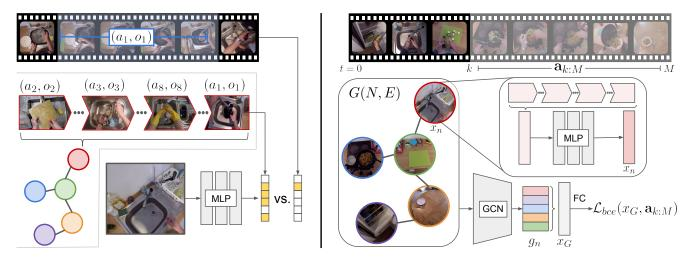


Figure 4: Our methods for environment affordance learning (L) and long horizon action anticipation (R). Left panel: Our EGOTOPO graph allows multiple affordance labels to be associated with visits to zones, compared to single action labels in annotated video clips. Note that these visits may come from different videos of the same/different kitchen—which provides a more robust view of affordances (cf. Sec. 3.3). Right panel: We use our topological graph to aggregate features for each zone and consolidate information across zones via graph convolutional operations, to create a concise video representation for long term video anticipation (cf. Sec. 3.4).

3.3. Inferring Environment Affordances

Next, we leverage the proposed topological graph to predict a zone's affordances—*all likely* interactions possible at that zone. Learning scene affordances is especially important when an agent must use a previously unseen environment to perform a task. Humans seamlessly do this, *e.g.*, cooking a meal in a friend's house; we are interested in AR systems and robots that learn to do so by watching humans.

We know that egocentric video of people performing daily activities reveals how different parts of the space are used. Indeed, the actions observed per zone partially reveal its affordances. However, since each clip of an ego-video shows a zone being used only for a single interaction, it falls short of capturing *all likely* interactions at that location.

To overcome this limitation, our key insight is that linking zones within/across environments allows us to extrapolate labels for *unseen interactions* at *seen zones*, resulting in a more complete picture of affordances. In other words, having seen an interaction (a_i, o_i) at a zone n_j allows us to augment training for the affordance of (a_i, o_i) at zone n_k , if zones n_j and n_k are functionally linked. See Fig. 4 (Left).

To this end, we treat the affordance learning problem as a multi-label classification task that maps image features x_i to an A-dimensional binary indicator vector $\mathbf{y}_i \in \{0,1\}^A$, where A is the number of possible interactions. We generate training data for this task using the topological affordance graphs G(N,E) defined in Sec. 3.2.

Specifically, we calculate *node-level* affordance labels y_n for each node $n \in N$:

$$\mathbf{y}_n(k) = 1$$
 for $k \in \bigcup_{v \in n} \mathcal{A}(v)$, (4)

where $\mathcal{A}(v)$ is the set of all interactions that occur during visit v.³ Then, for each visit to a node n, we sample a frame, generate its features x, and use y_n as the multi-label affordance target. We use a 2-layer MLP for the affordance classifier, followed by a linear classifier and sigmoid. The network is trained using binary cross entropy loss.

At test time, given an image x in an environment, this classifier directly predicts its affordance probabilities. See Fig. 4 (Left). Critically, linking frames into zones and linking zones between environments allows us to share labels across instances in a manner that benefits affordance learning, better than models that link data purely based on geometric or visual nearness (cf. Sec. 4.1).

3.4. Anticipating Future Actions in Long Video

Next, we leverage our topological affordance graphs for long horizon anticipation. In the anticipation task, we see a fraction of a long video (*e.g.*, the first 25%), and from that we must predict what actions will be done in the future. Compared to affordance learning, which benefits from how zones are functionally related to enhance static image understanding, long range action anticipation is a video understanding task that leverages how zones are laid out, and where actions are performed, to anticipate human behavior.

Recent action anticipation work [14, 76, 15, 6, 54, 16, 62] predicts the immediate next action (*e.g.* in the next 1 second) rather than all future actions, for which an encoding of recent video information is sufficient. For long range anticipation, models need to understand how much progress has been made on the composite activity so far, and antici-

 $^{^{3}}$ For consolidated graphs, N refers to nodes *after* clustering by Eq. 3.

pate what actions need to be done in the future to complete it. For this, a structured representation of all past activity and affordances is essential. Existing long range video understanding methods [30, 31, 69] build complex models to aggregate information from the past, but do not model the environment explicitly, which we hypothesize is important for anticipating actions in long video. Our graphs provide a concise representation of observed activity, grounding frames in the spatial environment.

Given an untrimmed video $\mathcal V$ with M interaction clips each involving an action $\{a_1,...,a_M\}$ with some object, we see the first k clips and predict the future action labels as a D-dimensional binary vector $\mathbf{a_{k:M}}$, where D is the number of action classes and $a_{k:M}^d = 1$ for $d \in \{a_{k+1},...,a_M\}$.

We generate the corresponding topological graph G(N,E) built up to k clips, and extract features x_n for each node using a 2-layer MLP, over the average of clip features sampled from visits to that node.

Actions at one node influence future activities in other nodes. To account for this, we enhance node features by integrating neighbor node information from the topological graph using a graph convolutional neural network (GCN) [36]

$$g_n = ReLU\left(\sum_{n' \in \mathcal{N}_n} W^T x_{n'} + b\right),\tag{5}$$

where \mathcal{N}_n are the neighbors of node n, and W, b are learnable parameters of the GCN.

The updated GCN representation g_n for each individual node is enriched with global scene context from neighboring nodes, allowing patterns in actions across locations to be learned. For example, vegetables that are *taken out* of the fridge in the past are likely to be *washed* in the sink later. The GCN node features are then averaged to derive a representation of the video $x_G = \frac{1}{|N|} \sum_{n \in N} g_n$. This is then fed to a linear classifier followed by a sigmoid to predict future action probabilities, trained using binary cross entropy loss, $\mathcal{L}_{bce}(x_G, \mathbf{a_{k:M}})$.

At test time, given an untrimmed, unlabeled video showing the onset of a long composite activity, our model can predict the actions that will likely occur in the future to complete it. See Fig. 4 (Right) and Supp. As we will see in results, grounding ego-video in the real environment—rather than treat it as an arbitrary set of frames—provides a stronger video representation for anticipation.

4. Experiments

We evaluate the proposed topological graphs for scene affordance learning and action anticipation in long videos.

Datasets. We use two egocentric video datasets:

• EGTEA Gaze+ [42] contains videos of 32 subjects following 7 recipes in a single kitchen. Each video captures

a complete dish being prepared (*e.g.*, potato salad, pizza), with clips annotated for interactions (*e.g.*, open drawer, cut tomato), spanning 53 objects and 19 actions.

• EPIC-Kitchens [6] contains videos of daily kitchen activities, and is not limited to a single recipe. It is annotated for interactions spanning 352 objects and 125 actions. Compared to EGTEA+, EPIC is larger, unscripted, and collected across multiple kitchens.

The kitchen environment has been the subject of several recent egocentric datasets [6, 42, 39, 65, 59, 75]. Repeated interaction with different parts of the kitchen during complex, multi-step cooking activities is a rich domain for learning affordance and anticipation models.

4.1. EGO-TOPO for Environment Affordances

In this section, we evaluate how linking actions in zones and across environments can benefit affordances.

Baselines. We compare the following methods:

- CLIPACTION is a frame-level action recognition model trained to predict a single interaction label, given a frame from a video clip showing that interaction.
- ACTIONMAPS [57] estimates affordances of locations via matrix completion with side-information. It assumes that nearby locations with similar appearance/objects have similar affordances. See Supp. for details.
- **SLAM** trains an affordance classifier with the same architecture as ours, and treats all frames from the same grid cell on the ground plane as positives for actions observed at any time in that grid cell. (x, y) locations are obtained from monocular SLAM [51], and cell size is based on the typical scale of an interaction area [20]. It shares our insight to link actions in the same location, but is limited to a uniformly defined location grid and cannot link different environments. See Supp for details.
- KMEANS clusters action clips using their visual features alone. We select as many clusters as there are nodes in our consolidated graph to ensure fair comparison.
- OURS We show the three variants from Sec. 3.2 which use maps built from a single video (OURS-S), multiple videos of the same kitchen (OURS-M), and a functionally linked, consolidated map across kitchens (OURS-C).

Note that all methods use the clip-level annotated data, in addition to data from linking actions/spaces. They see the same video frames during training, only they are organized and presented with labels according to the method.

Evaluation. We crowd-source annotations for afforded interactions. Annotators label a frame x from the video clip with *all* likely interactions at that location regardless of whether the frame shows it (*e.g.*, turn-on stove, take/put pan

		EPIC		
$mAP \rightarrow$	ALL	FREQ	RARE	ALL
CLIPACTION	26.8	49.7	16.1	46.3
ACTIONMAPS [57]	21.0	40.8	13.4	43.6
SLAM	26.6	48.6	17.6	41.8
KMEANS	26.7	50.1	17.4	49.3
OURS-S	28.6	52.2	19.0	48.9
OURS-M	28.7	53.3	18.9	51.6
OURS-C	29.4	54.5	19.7	

	OURS-C	29.4	54.5	19.7		_	-	-	
,	Fable 1: Environn	nent at	fforda	ice pre	dict	tion. (Our mo	ethod ou	t-
performs all other methods. Note that videos in EGTEA+ are from									
1	the same kitchen, a	nd do	not all	ow cros	s-k	itchen	linkin	g. Value	S
í	are averaged over 5	runs.							

EGTEA+ FREQ

52.9

49.5

61.2

61.0

61.2

RARE 33.1

31.3

31.8

359

35.3

37.8

etc. at a stove), which is encoded as an A-dimensional binary target y.

We collect 1020 instances spanning A = 75 interactions on EGTEA+ and 1155 instances over A = 120 on EPIC (see Supp. for details). All methods are evaluated on this test set. We evaluate multi-label classification performance using mean average precision (mAP) over all afforded interactions, and separately for the rare and frequent ones (<10and >100 training instances, respectively).

Table 1 summarizes the results. By capturing the persistent environment in our discovered zones and linking them across environments, our method outperforms all other methods on the affordance prediction task. All models perform better on EGTEA+, which has fewer interaction classes, contains only one kitchen, and has at least 30 training examples per afforded action (compared to EPIC where 10% of the actions have a single annotated clip).

SLAM and ACTIONMAPS [57] rely on monocular SLAM, which introduces certain limitations. See Fig. 5 (Left). A single grid cell in the SLAM map reliably registers only small windows of smooth motion, often capturing only single action clips at each location. In addition, inherent scale ambiguities and uniformly shaped cells can result in incoherent activities placed in the same cell. Note that this limitation stands even if SLAM were perfect. Together, these factors hurt performance on both datasets, more severely affecting EGTEA+ due to the scarcity of SLAM data (only 6% accurately registered). Noisy localizations also affect the kernel computed by ACTIONMAPS, which accounts for physical nearness as well as similarities in object/scene features. In contrast, a zone in our topological affordance graph corresponds to a coherent set of clips at different times, linking a more reliable and diverse set of actions, as seen in Fig. 5 (Right).

Clustering using purely visual features in KMEANS helps consolidate information in EGTEA+ where all videos are in the same kitchen, but hurts performance where visual features are insufficient to capture coherent zones.

EGO-TOPO's linking of actions to discovered zones yields consistent improvements on both datasets. Moreover, aligning spaces based on function in the consolidated graph

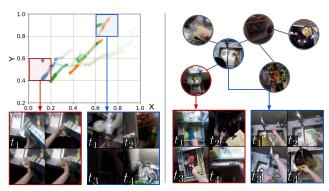


Figure 5: SLAM grid vs graph nodes. The boxes show frames from video that are linked to grid cells in the SLAM map (Left) and nodes in our topological map (Right). See text.



Figure 6: Top predicted affordance scores for two graph nodes. Our affordance model applied to node visits reveal zone affordances. Images in circles are sampled frames from the two nodes.

(OURS-C) provides the largest improvement, especially for rare classes that may only be seen tied to a single location.

Fig. 3 and Fig. 5 show the diverse actions captured in each node of our graph. Multiple actions at different times and from different kitchens are linked to the same zone, thus overcoming the sparsity in demonstrations and translating to a strong training signal for our scene affordance model. Fig. 6 shows example affordance predictions.

4.2. EGO-TOPO for Long Term Action Anticipation

Next we evaluate how the structure of our topological graph yields better video features for long term anticipation. **Baselines**. We compare against the following methods:

- TRAINDIST simply outputs the distribution of actions performed in all training videos, to test if a few dominant actions are repeatedly done, regardless of the video.
- I3D uniformly samples 64 clip features and averages them to generate a video feature.
- RNN and ACTIONVLAD [17] model temporal dynamics in video using LSTM [27] layers and non-uniform pooling strategies, respectively.
- TIMECEPTION [30] and VIDEOGRAPH [31] build complex temporal models using either multi-scale temporal convolutions or attention mechanisms over learned latent concepts from clip features over large time scales.

	EPIC			EGTEA+			
$mAP \rightarrow$	ALL	FREQ	RARE	ALL	FREQ	RARE	
TRAINDIST	16.5	39.1	5.7	59.1	68.2	35.2	
I3D	32.7	53.3	23.0	72.1	79.3	53.3	
RNN	32.6	52.3	23.3	70.4	76.6	54.3	
ACTIONVLAD [17]	29.8	53.5	18.6	73.3	79.0	58.6	
VIDEOGRAPH [31]	22.5	49.4	14.0	67.7	77.1	47.2	
TIMECEPTION [30]	35.6	55.9	26.1	74.1	79.7	59.7	
Ours w/o GCN	34.6	55.3	24.9	72.5	79.5	54.2	
OURS	38.0	56.9	29.2	73.5	80.7	54.7	

Table 2: Long term anticipation results. Our method outperforms all others on EPIC, and is best for many-shot classes on the simpler EGTEA+. Values are averaged over 5 runs.

The focus of our model is to generate a structured representation of past video. Thus, these methods that consolidate information over long temporal horizons are most appropriate for direct comparison. Accordingly, our experiments keep the anticipation module itself fixed (a linear classifier over a video representation), and vary the representation. Note that state-of-the-art anticipation models [15, 1, 35] —which *decode* future actions from such an encoding of past (observed) video—address an orthogonal problem, and can be used in parallel with our method.

Evaluation. K% of each untrimmed video is given as input, and all actions in the future 100-K% of the video must be predicted as a binary vector (does each action happen any time in the future, or not). We sweep values of K = [25%, 50%, 75%] representing different anticipation horizons. We report multi-label classification performance as mAP over all action classes, and again in the low-shot (rare) and many-shot (freq) settings.

Table 2 shows the results averaged over all K's, and Fig. 7 plots results vs. K. Our model outperforms all other methods on EPIC, improving over the next strongest baseline by 2.4% mAP on all 125 action classes. On EGTEA+, our model matches the performance of models with complicated temporal aggregation schemes, and achieves the highest results for many-shot classes.

EGTEA+ has a less diverse action vocabulary with a fixed set of recipes. TRAINDIST, which simply outputs a fixed distribution of actions for every video, performs relatively well (59% mAP) compared to its counterpart on EPIC (only 16.5% mAP), highlighting that there is a core set of repeatedly performed actions in EGTEA+.

Among the methods that employ complex temporal aggregation schemes, TIMECEPTION improves over I3D on both datasets, though our method outperforms it on the larger EPIC dataset. Simple aggregation of node level information (OURS W/O GCN) still consistently outperforms most baselines. However, including graph convolution is essential to outperform more complex models, which shows the benefit of encoding the physical layout and interactions between zones in our topological map.

Fig. 7 breaks down performance by anticipation horizon K. On EPIC, our model is uniformly better across

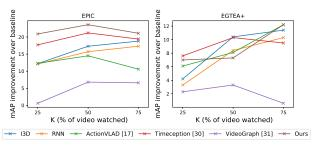


Figure 7: Anticipation performance over varying prediction horizons. K% of the video is observed, then the actions in the remaining 100-K% must be anticipated. Our model outperforms all methods for all anticipation horizons on EPIC, and has higher relative improvements when predicting further into the future.




Figure 8: t-SNE [48] visualization on EPIC. (a) Clip-level features from I3D; Node features for OURS (b) without and (c) with GCN. Colors correspond to different kitchens.

all prediction horizons, and it excels at predicting actions further into the future. This highlights the benefit of our environment-aware video representation. On EGTEA+, our model outperforms all other models except ACTION-VLAD on short range settings, but performs slightly worse at K=50%. On the other hand, ACTIONVLAD falls short of all other methods on the more challenging EPIC data.

Feature space visualizations show how clips for the same action (but different kitchens) cluster due to explicit label supervision (Fig. 8a), but kitchen-specific clusters arise naturally (Fig. 8c) in our method, encoding useful environment-aware information to improve performance.

5. Conclusion

We proposed a method to produce a topological affordance graph from egocentric video of human activity, highlighting commonly used zones that afford coherent actions across multiple kitchen environments. Our experiments on scene affordance learning and long range anticipation demonstrate its viability as an enhanced representation of the environment gained from egocentric video. Future work can leverage the environment affordances to guide users in unfamiliar spaces with AR or allow robots to explore a new space through the lens of how it is likely used.

Acknowledgments: Thanks to Jiaqi Guan for help with SLAM on EPIC, and Noureldien Hussein for help with the Timeception [30] and Videograph [31] models. UT Austin is supported in part by ONR PECASE and DARPA L2M.

References

- Y. Abu Farha, A. Richard, and J. Gall. When will you do what?-anticipating temporal occurrences of activities. In CVPR, 2018. 8
- [2] J.-B. Alayrac, J. Sivic, I. Laptev, and S. Lacoste-Julien. Joint discovery of object states and manipulation actions. *ICCV*, 2017. 2
- [3] D. Ashbrook and T. Starner. Learning significant locations and predicting user movement with gps. In *ISWC*, 2002. 2
- [4] F. Baradel, N. Neverova, C. Wolf, J. Mille, and G. Mori. Object level visual reasoning in videos. In ECCV, 2018. 2
- [5] M. Cai, K. M. Kitani, and Y. Sato. Understanding handobject manipulation with grasp types and object attributes. In RSS, 2016. 2
- [6] D. Damen, H. Doughty, G. Maria Farinella, S. Fidler, A. Furnari, E. Kazakos, D. Moltisanti, J. Munro, T. Perrett, W. Price, et al. Scaling egocentric vision: The epic-kitchens dataset. In ECCV, 2018. 1, 2, 3, 5, 6
- [7] D. Damen, T. Leelasawassuk, and W. Mayol-Cuevas. Youdo, i-learn: Egocentric unsupervised discovery of objects and their modes of interaction towards video-based guidance. CVIU, 2016. 2
- [8] V. Delaitre, D. F. Fouhey, I. Laptev, J. Sivic, A. Gupta, and A. A. Efros. Scene semantics from long-term observation of people. In ECCV, 2012. 2
- [9] D. DeTone, T. Malisiewicz, and A. Rabinovich. Superpoint: Self-supervised interest point detection and description. In CVPR Workshop, 2018. 3
- [10] K. Fang, A. Toshev, L. Fei-Fei, and S. Savarese. Scene memory transformer for embodied agents in long-horizon tasks. In CVPR, 2019. 2
- [11] K. Fang, T.-L. Wu, D. Yang, S. Savarese, and J. J. Lim. Demo2vec: Reasoning object affordances from online videos. In CVPR, 2018. 2
- [12] D. F. Fouhey, V. Delaitre, A. Gupta, A. A. Efros, I. Laptev, and J. Sivic. People watching: Human actions as a cue for single view geometry. *IJCV*, 2014. 3
- [13] A. Furnari, S. Battiato, and G. M. Farinella. Personal-location-based temporal segmentation of egocentric videos for lifelogging applications. *JVCIR*, 2018. 2
- [14] A. Furnari, S. Battiato, K. Grauman, and G. M. Farinella. Next-active-object prediction from egocentric videos. *JVCI*, 2017. 5
- [15] A. Furnari and G. M. Farinella. What would you expect? anticipating egocentric actions with rolling-unrolling lstms and modality attention. *ICCV*, 2019. 1, 2, 5, 8
- [16] J. Gao, Z. Yang, and R. Nevatia. Red: Reinforced encoderdecoder networks for action anticipation. *BMVC*, 2017. 2,
- [17] R. Girdhar, D. Ramanan, A. Gupta, J. Sivic, and B. Russell. Actionvlad: Learning spatio-temporal aggregation for action classification. In CVPR, 2017. 2, 7, 8
- [18] G. Gkioxari, R. Girshick, P. Dollár, and K. He. Detecting and recognizing human-object interactions. In *CVPR*, 2018.
- [19] H. Grabner, J. Gall, and L. Van Gool. What makes a chair a chair? In CVPR, 2011. 2

- [20] J. Guan, Y. Yuan, K. M. Kitani, and N. Rhinehart. Generative hybrid representations for activity forecasting with no-regret learning. arXiv preprint arXiv:1904.06250, 2019. 1, 2, 6
- [21] A. Gupta, S. Satkin, A. A. Efros, and M. Hebert. From 3d scene geometry to human workspace. In CVPR, 2011. 3
- [22] S. Gupta, J. Davidson, S. Levine, R. Sukthankar, and J. Malik. Cognitive mapping and planning for visual navigation. In CVPR, 2017. 2
- [23] S. Gupta, D. Fouhey, S. Levine, and J. Malik. Unifying map and landmark based representations for visual navigation. arXiv preprint arXiv:1712.08125, 2017.
- [24] R. Hadsell, S. Chopra, and Y. LeCun. Dimensionality reduction by learning an invariant mapping. In CVPR, 2006.
- [25] K. He, X. Zhang, S. Ren, and J. Sun. Deep residual learning for image recognition. In CVPR, 2016. 3
- [26] J. F. Henriques and A. Vedaldi. Mapnet: An allocentric spatial memory for mapping environments. In *CVPR*, 2018. 2
- [27] S. Hochreiter and J. Schmidhuber. Long short-term memory. Neural computation, 1997. 7
- [28] Y. Hoshen and S. Peleg. An egocentric look at video photographer identity. In CVPR, 2016. 2
- [29] Y. Huang, M. Cai, Z. Li, and Y. Sato. Predicting gaze in egocentric video by learning task-dependent attention transition. In ECCV, 2018. 2
- [30] N. Hussein, E. Gavves, and A. W. Smeulders. Timeception for complex action recognition. In CVPR, 2019. 2, 6, 7, 8
- [31] N. Hussein, E. Gavves, and A. W. Smeulders. Videograph: Recognizing minutes-long human activities in videos. *ICCV Workshop*, 2019. 2, 6, 7, 8
- [32] D. Jayaraman and K. Grauman. Slow and steady feature analysis: higher order temporal coherence in video. In CVPR, 2016. 4
- [33] H. Jiang and K. Grauman. Seeing invisible poses: Estimating 3d body pose from egocentric video. In *CVPR*, 2017. 2
- [34] J. Johnson, R. Krishna, M. Stark, L.-J. Li, D. Shamma, M. Bernstein, and L. Fei-Fei. Image retrieval using scene graphs. In CVPR, 2015. 1
- [35] Q. Ke, M. Fritz, and B. Schiele. Time-conditioned action anticipation in one shot. In CVPR, 2019. 8
- [36] T. N. Kipf and M. Welling. Semi-supervised classification with graph convolutional networks. *ICLR*, 2017. 6
- [37] K. Koile, K. Tollmar, D. Demirdjian, H. Shrobe, and T. Darrell. Activity zones for context-aware computing. In *Ubi-Comp*, 2003. 2
- [38] H. S. Koppula and A. Saxena. Physically grounded spatiotemporal object affordances. In ECCV, 2014. 2
- [39] H. Kuehne, A. Arslan, and T. Serre. The language of actions: Recovering the syntax and semantics of goal-directed human activities. In CVPR, 2014. 6
- [40] Y. J. Lee and K. Grauman. Predicting important objects for egocentric video summarization. *IJCV*, 2015. 2
- [41] Y. Li, A. Fathi, and J. M. Rehg. Learning to predict gaze in egocentric video. In *ICCV*, 2013. 2
- [42] Y. Li, M. Liu, and J. M. Rehg. In the eye of beholder: Joint learning of gaze and actions in first person video. In *ECCV*, 2018. 1, 2, 3, 6

- [43] T.-Y. Lin, M. Maire, S. Belongie, J. Hays, P. Perona, D. Ramanan, P. Dollár, and C. L. Zitnick. Microsoft coco: Common objects in context. In ECCV, 2014. 1
- [44] C. Lu, R. Liao, and J. Jia. Personal object discovery in firstperson videos. *TIP*, 2015. 2
- [45] Z. Lu and K. Grauman. Story-driven summarization for egocentric video. In CVPR, 2013. 2
- [46] C.-Y. Ma, A. Kadav, I. Melvin, Z. Kira, G. AlRegib, and H. Peter Graf. Attend and interact: Higher-order object interactions for video understanding. In *CVPR*, 2018. 2
- [47] M. Ma, H. Fan, and K. M. Kitani. Going deeper into firstperson activity recognition. In CVPR, 2016. 1, 2
- [48] L. v. d. Maaten and G. Hinton. Visualizing data using t-SNE. JMLR, 2008. 8
- [49] A. Miech, I. Laptev, J. Sivic, H. Wang, L. Torresani, and D. Tran. Leveraging the present to anticipate the future in videos. In CVPR Workshop, 2019. 1, 2
- [50] H. Mobahi, R. Collobert, and J. Weston. Deep learning from temporal coherence in video. In *ICML*, 2009. 4
- [51] R. Mur-Artal, J. M. M. Montiel, and J. D. Tardos. Orb-slam: a versatile and accurate monocular slam system. *Transactions on Robotics*, 2015. 3, 6
- [52] T. Nagarajan, C. Feichtenhofer, and K. Grauman. Grounded human-object interaction hotspots from video. *ICCV*, 2019.
- [53] M. Pandey and S. Lazebnik. Scene recognition and weakly supervised object localization with deformable part-based models. In *ICCV*, 2011. 1
- [54] F. Pirri, L. Mauro, E. Alati, V. Ntouskos, M. Izad-panahkakhk, and E. Omrani. Anticipation and next action forecasting in video: an end-to-end model with memory. arXiv preprint arXiv:1901.03728, 2019. 2, 5
- [55] H. Pirsiavash and D. Ramanan. Detecting activities of daily living in first-person camera views. In CVPR, 2012. 2
- [56] A. Quattoni and A. Torralba. Recognizing indoor scenes. In CVPR, 2009.
- [57] N. Rhinehart and K. M. Kitani. Learning action maps of large environments via first-person vision. In CVPR, 2016. 3, 6, 7
- [58] N. Rhinehart and K. M. Kitani. First-person activity forecasting with online inverse reinforcement learning. In *ICCV*, 2017. 1, 2
- [59] M. Rohrbach, S. Amin, M. Andriluka, and B. Schiele. A database for fine grained activity detection of cooking activities. In CVPR, 2012. 6
- [60] N. Savinov, A. Dosovitskiy, and V. Koltun. Semi-parametric topological memory for navigation. *ICLR*, 2018. 2, 3, 4
- [61] M. Savva, A. X. Chang, P. Hanrahan, M. Fisher, and M. Nießner. Scenegrok: Inferring action maps in 3d environments. *TOG*, 2014. 3
- [62] Y. Shi, B. Fernando, and R. Hartley. Action anticipation with rbf kernelized feature mapping rnn. In ECCV, 2018. 2, 5
- [63] G. A. Sigurdsson, A. Gupta, C. Schmid, A. Farhadi, and K. Alahari. Charades-ego: A large-scale dataset of paired third and first person videos. *arXiv preprint arXiv:1804.09626*, 2018. 2

- [64] H. Soo Park, J.-J. Hwang, Y. Niu, and J. Shi. Egocentric future localization. In CVPR, 2016. 1, 2
- [65] S. Stein and S. J. McKenna. Combining embedded accelerometers with computer vision for recognizing food preparation activities. In *UbiComp*, 2013. 6
- [66] S. Sudhakaran, S. Escalera, and O. Lanz. Lsta: Long short-term attention for egocentric action recognition. In CVPR, 2019. 1, 2
- [67] X. Wang, R. Girdhar, and A. Gupta. Binge watching: Scaling affordance learning from sitcoms. In CVPR, 2017. 3
- [68] X. Wang and A. Gupta. Videos as space-time region graphs. In ECCV, 2018. 2
- [69] C.-Y. Wu, C. Feichtenhofer, H. Fan, K. He, P. Krahenbuhl, and R. Girshick. Long-term feature banks for detailed video understanding. In CVPR, 2019. 2, 6
- [70] D. Xu, Y. Zhu, C. B. Choy, and L. Fei-Fei. Scene graph generation by iterative message passing. In CVPR, 2017.
- [71] R. Yonetani, K. M. Kitani, and Y. Sato. Visual motif discovery via first-person vision. In ECCV, 2016. 2
- [72] Y. Zhang, P. Tokmakov, M. Hebert, and C. Schmid. A structured model for action detection. In CVPR, 2019.
- [73] B. Zhou, A. Lapedriza, A. Khosla, A. Oliva, and A. Torralba. Places: A 10 million image database for scene recognition. *TPAMI*, 2017.
- [74] B. Zhou, H. Zhao, X. Puig, T. Xiao, S. Fidler, A. Barriuso, and A. Torralba. Semantic understanding of scenes through the ade20k dataset. *IJCV*, 2019.
- [75] L. Zhou, C. Xu, and J. J. Corso. Towards automatic learning of procedures from web instructional videos. In AAAI, 2018.
- [76] Y. Zhou and T. L. Berg. Temporal perception and prediction in ego-centric video. In *ICCV*, 2015. 5